# LABOR AREA SUMMARIES

April 2024



## LABOR AREA SUMMARY

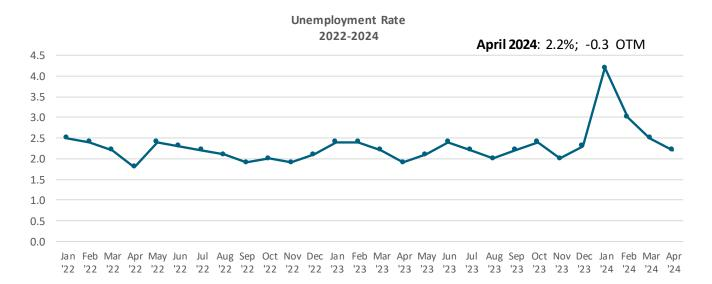
April 2024

View historical data at NEworks.nebraska.gov/laus



## GRAND ISLAND MSA<sup>1</sup>

(NOT SEASONALLY ADJUSTED)



# LABOR FORCE DATA<sup>2</sup>

	Preliminary	Revised		Changes		% Change
	Apr-24	Mar-24	Apr-23 <sup>3</sup>	$OTM^4$	OTY <sup>4</sup>	ОТМ
Unemployment Rate	2.2	2.5	1.9	-0.3	0.3	_
Labor Force	46,406	46,502	46,045	-96	361	-0.2
Unemployment	1,042	1,175	869	-133	173	-11.3
Employment	45,364	45,327	45,176	37	188	0.1

# **NON-FARM EMPLOYMENT<sup>5</sup>**

#### BY PLACE OF WORK

<b>April Total Non-Farm</b>	44,880
OTM Change	178 (0.4%)
OTY Change	1,116 (2.6%)

<sup>&</sup>lt;sup>1</sup> Grand Island MSA includes Hall, Hamilton, Howard & Merrick Counties in Nebraska

<sup>&</sup>lt;sup>2</sup> Sources: Local Area Unemployment Statistics Program (LAUS), Nebraska Department of Labor; Bureau of Labor Statistics, US Department of Labor

<sup>&</sup>lt;sup>3</sup> 2023 data have been benchmarked

OTM: Over the Month OTY: Over the Year

<sup>&</sup>lt;sup>5</sup> Sources: Current Employment Statistics Program (CES), Nebraska Department of Labor; Bureau of Labor Statistics, US Department of Labor

## LABOR AREA SUMMARY

April 2024

View historical data at NEworks.nebraska.gov/laus

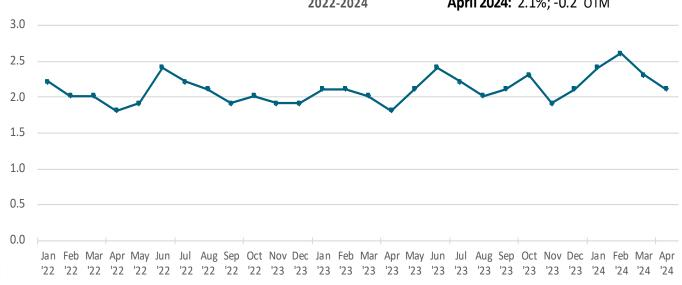


## LINCOLN MSA1

(NOT SEASONALLY ADJUSTED)

**Unemployment Rate** 2022-2024

April 2024: 2.1%; -0.2 OTM



	Preliminary	Revised		Changes		% Change
	Apr-24	Mar-24	<b>Apr-23</b> <sup>3</sup>	OTM <sup>4</sup>	$OTY^4$	ОТМ
<b>Unemployment Rate</b>	2.1	2.3	1.8	-0.2	0.3	_
Labor Force	192,523	193,015	191,311	-492	1,212	-0.3
Unemployment	3,975	4,476	3,509	-501	466	-11.2
Employment	188,548	188,539	187,802	9	746	0.0

# NON-FARM EMPLOYMENT<sup>5</sup> BY PLACE OF WORK

April Total Non-Farm	198,570	Manufacturing	15,699
OTM Change	1,144 (0.6%)	OTM Change	102 (0.7%)
OTY Change	4,606 (2.4%)	OTY Change	707 (4.7%)
Largest OTM Increase (private)		Largest OTY Increase (private)	
Mining & Construction	370 (3.5%)	Private Education & Health Services	1,612 (5.1%)
Leisure & Hospitality	319 (1.6%)	Trade, Transportation, & Utilities	830 (2.5%)

<sup>&</sup>lt;sup>1</sup> Lincoln MSA (Metropolitan Statistical Area) includes Lancaster and Seward Counties in Nebraska

<sup>&</sup>lt;sup>2</sup> Sources: Local Area Unemployment Statistics Program (LAUS), Nebraska Department of Labor; Bureau of Labor Statistics, US Department of Labor

<sup>&</sup>lt;sup>3</sup> 2023 data have been benchmarked

<sup>&</sup>lt;sup>4</sup> OTM: Over the Month OTY: Over the Year

<sup>&</sup>lt;sup>5</sup> Sources: Current Employment Statistics Program (CES), Nebraska Department of Labor; Bureau of Labor Statistics, US Department of Labor

## LABOR AREA SUMMARY

April 2024

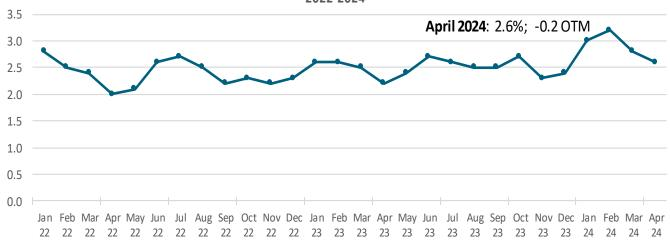
View historical data at NEworks.nebraska.gov/laus



## OMAHA MSA<sup>1</sup>

(NOT SEASONALLY ADJUSTED)





## LABOR FORCE DATA<sup>2</sup>

	Preliminary	Revised		Chan	iges	% Change
	Apr-24	Mar-24	<b>Apr-23</b> <sup>3</sup>	OTM <sup>4</sup>	OTY <sup>4</sup>	ОТМ
Unemployment Rate	2.6	2.8	2.2	-0.2	0.4	_
Labor Force	507,546	507,516	505,154	30	2,392	0.0
Unemployment	13,289	14,430	10,979	-1,141	2,310	<b>-</b> 7.9
Employment	494,257	493,086	494,175	1,171	82	0.2

# NON-FARM EMPLOYMENT<sup>5</sup> BY PLACE OF WORK

April Total Non-Farm	516,399	Manufacturing	36,329
OTM Change	4,135 (0.8%)	OTM Change	140 (0.4%)
OTY Change	10,011 (2.0%)	OTY Change	700 (2.0%)
Largest OTM Increase (private)		Largest OTY Increase (private)	
Leisure & Hospitality	1,436 (2.7%)	Private Education & Health Services	5,679 (6.8%)
Mining & Construction	1,310 (4.0%)	Trade, Transportation, & Utilities	3,169 (3.4%)

<sup>&</sup>lt;sup>1</sup> Omaha MSA (Metropolitan Statistical Area) includes Cass, Douglas, Sarpy, Saunders and Washington counties in Nebraska and Pottawattamie, Mills and Harrison counties in Iowa

<sup>&</sup>lt;sup>2</sup> Sources: Local Area Unemployment Statistics Program (LAUS), Nebraska Department of Labor; Bureau of Labor Statistics, US Department of Labor

<sup>&</sup>lt;sup>3</sup> 2023 data has been benchmarked

<sup>&</sup>lt;sup>4</sup> OTM: Over the Month OTY: Over the Year

<sup>&</sup>lt;sup>5</sup> Sources: Current Employment Statistics Program (CES), Nebraska Department of Labor; Bureau of Labor Statistics, US Department of Labor